

# UC Davis/NIH NeuroMab Facility

Department of Physiology and Membrane Biology, UC Davis, Davis CA 95616 http://neuromab.ucdavis.edu neuromab@ucdavis.edu

#### Anti-Kv4.3 potassium channel subunit, NeuroMab clone K75/30

### Immunogen:

Fusion protein amino acids 415-636 (cytoplasmic C- terminus) of rat Kv4.3 (also known as Potassium voltage-gated channel subfamily D member 3 and Kcnd3, accession number Q62897)

Human: 99% identity (221/222 amino acids identical) Mouse: 99% identity (220/222 amino acids identical)

>40% identity with Kv4.2 and Kv4.1 potassium channel subunits

## Monoclonal antibody info:

Mouse strain: Balb/C Myeloma cell: SP2/0 Mouse Ig Isotype: IgG2a

#### NeuroMab Applications:

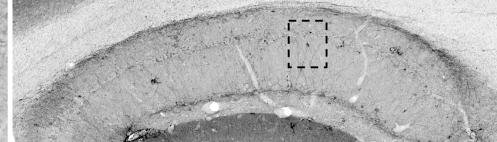
Immunoblotting, Immunocytochemistry and Immunohistochemistry

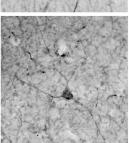
Species Reactivity: rat, human, mouse

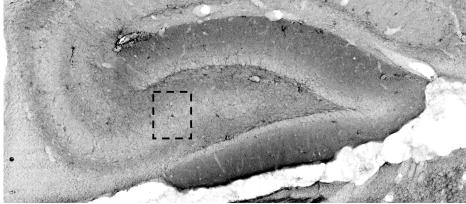
Does not cross-react with Kv4.2

MW: 70 kDa

Adult rat brain membrane immunoblot (right) and hippocampus immunohistochemistry (bottom, with higher magnification images of CA1 interneurons from dashed boxes)







K75/30 TC supe

160

98 -

64

**50** 

36

Copyright © 2019 The Regents of the University of California All Rights Reserved